

My Lists in ISearch

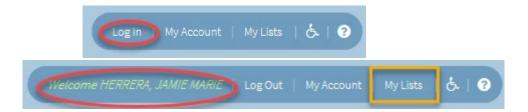
Save Titles and links to database articles in your own saved lists.



If not logged in, create a **temporary list**. Temporary lists exist as long as the ISearch session is open in your browser.

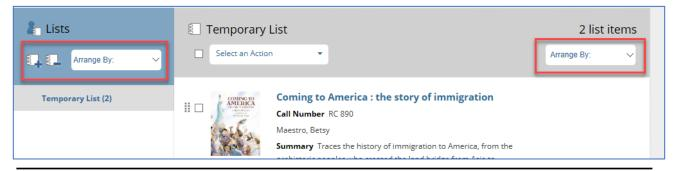


Log in to MY ACCOUNT to move temporary items to a permanent list that is saved after your current ISearch session is over.



Several Actions are available to select for your Lists:

- create a text screen that can be printed or a list that can be emailed
- re-arrange the list on the right by name and date
- select individual items for listing or emailing
- or select all items with the checkmark at the top

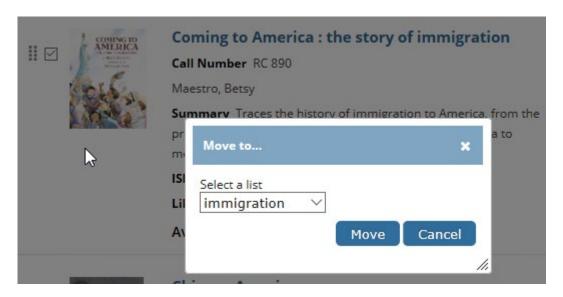




On the left, **Add List**, create and arrange your permanent lists *entering* a name of your choice.



Choose which items to move or copy from your temporary lists to your permanent lists.



My Lists are saved in your My Account. Maintain your lists by creating new (+) or deleting old (-) lists.

